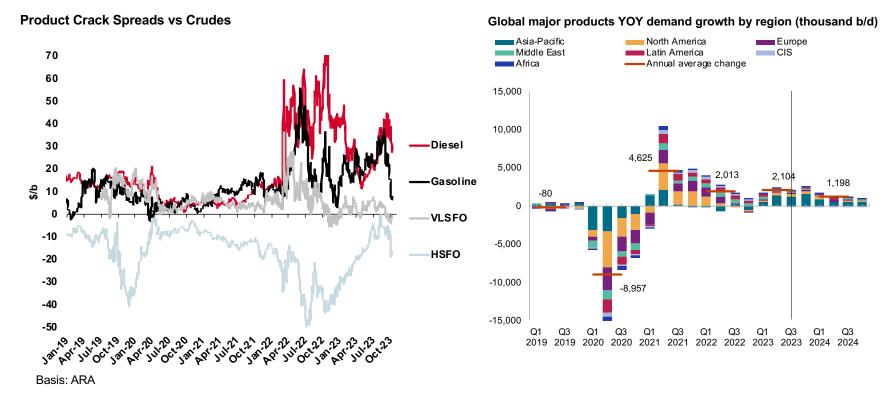


Winter fuels outlook

S&P Global Commodity Insights Eleanor Budds, Research and Analysis Director October 17, 2023

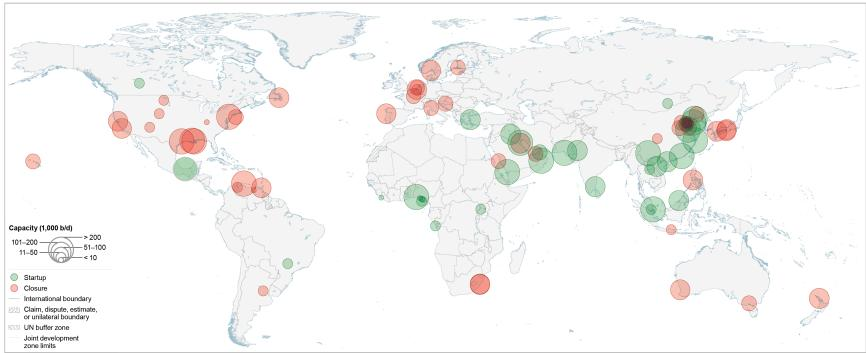
Product cracks remain wide and refinery margins healthy as refiners struggle to cover demand; 1.2 M b/d of growth expected in 2024



S&P Global Commodity Insights

New Yorl**SERectly/HalnOom/h760bt/dbeig202**3 2 Historical prices per Platts

The "Great Shakeout" set the scene for a prolonged period of structural tightness

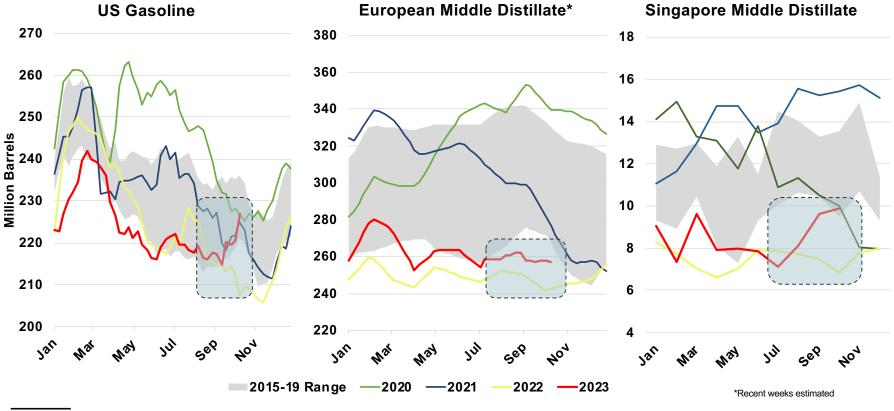


Refinery startups and closures (2017–26)

S&P Global Commodity Insights

New Yorks & Recting betroom the Other to being 2023 3

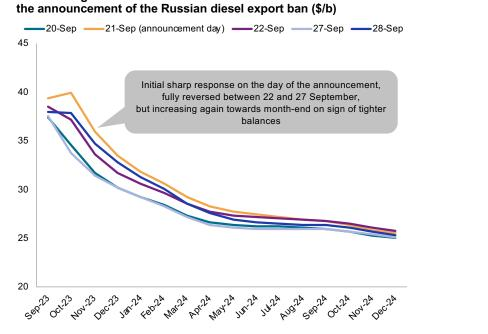
Diesel stocks are tight in all markets. Gasoline stocks in the US have increased recently but are still vulnerable.



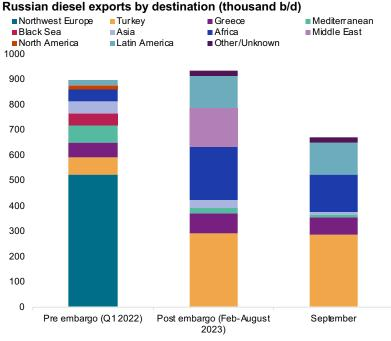
New York Energy Forum, 17 October 2023 4

S&P Global Commodity Insights

Russian diesel exports fell sharply amid heavy maintenance and ban; post-ban reversal already starting to be seen in latest shipping data



Low-sulfur gasoil crack futures movements before and after



Data compiled Sept. 27, 2023.

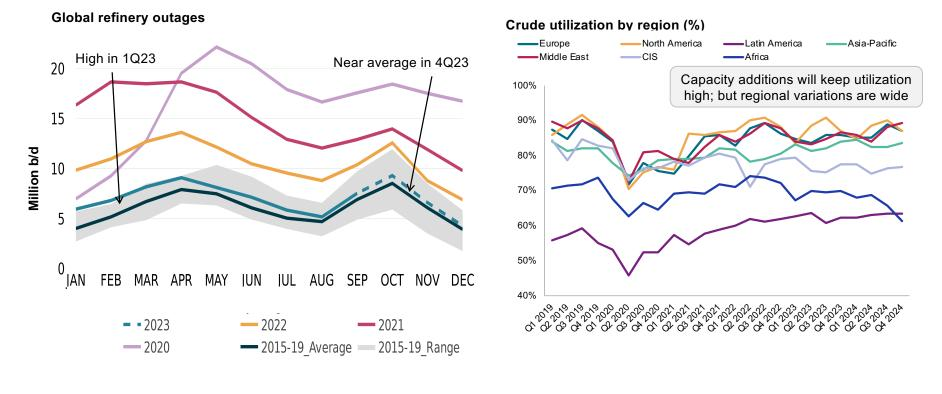
Russian diesel exports are average values (both pre-embargo as well as post-embargo).

Totals only include waterborne volumes. Excluded ship-to-ship locations are Greece, Malta and Gibraltar. Volumes transported between European countries are excluded. Based on discharge date. Source: S&P Global Commodity Insights.

S&P Global Commodity Insights

New York Energy Forum, 17 October 2023 5

Crude runs are at 2019 levels, but balances are tight, requiring higher utilization rates to cover demand

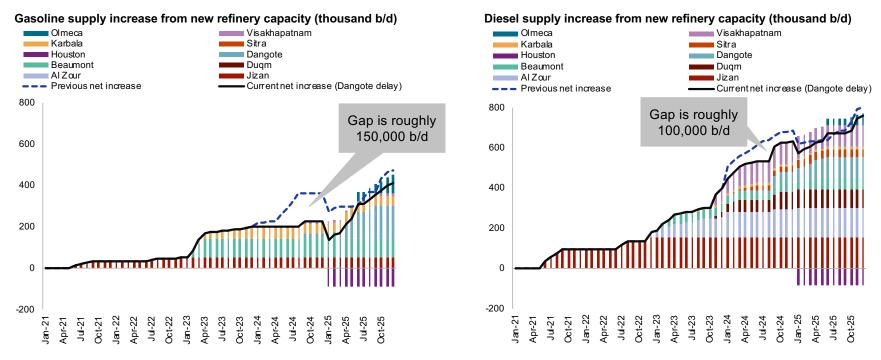


S&P Global Commodity Insights

S&P Global Commodity Insights

6

With a projected delay in Africa's Dangote refinery startup, a corresponding 250,000 b/d of light product supply will not appear in the current forecast horizon



Data compiled September 2023

Incremental production comparing previous outlook (September 2023) and current outlook (October 2023) with Dangote delay highlighted by the gap between solid and dashed lines. Some refineries' supply may reflect incremental production elsewhere as a result of feedstocks produced from the new capacity.

Source: S&P Global Commodity Insights

S&P Global Commodity Insights

New York Energy Forum, 17 October 2023 7

Key takeaways

- 1. In the Platinum age of refining, margins and prices remain strong in the short term with emerging East-West price dichotomy
 - The contraction of capacity in the Atlantic Basin, and expansion East of Suez
 - Accelerated and uneven capacity closures have left the global refining system struggling to meet demand, pushing margins to above average levels
 - Higher freight, raised operating costs, and refinery outages are contributing to elevated crackspreads
 - Exacerbated by the reshuffle of Russian crude, product, and feedstock (VGO) trade
 - Structural impacts by the Russia/Ukraine conflict on the refining market look to remain
 - Gasoline balances sees no relief in our forecast, while distillate balances may see an upward shift leading into 2025
 - Slowing demand growth or accelerated supply additions are the main levers to relieve tightness and weigh on prices/ margins

New York Energy Forum, 17 October 2023 8

© 2023 by S&P Global Inc. All rights reserved.

S&P Global, the S&P Global logo, S&P Global Commodity Insights, and Platts are trademarks of S&P Global Inc. Permission for any commercial use of these trademarks must be obtained in writing from S&P Global Inc.

You may view or otherwise use the information, prices, indices, assessments and other related information, graphs, tables and images ("Data") in this publication only for your personal use or, if you or your company has a license for the Data from S&P Global Commodity Insights and you are an authorized user, for your company's internal business use only. You may not publish, reproduce, extract, distribute, retransmit, resell, create any derivative work from and/or otherwise provide access to the Data or any portion thereof to any person (either within or outside your company, including as part of or via any internal electronic system or intranet), firm or entity, including any subsidiary, parent, or other entity that is affiliated with your company, without S&P Global Commodity Insights' prior written consent or as otherwise authorized under license from S&P Global Commodity Insights. Any use or distribution of the Data beyond the express uses authorized in this paragraph above is subject to the payment of additional fees to S&P Global Commodity Insights.

S&P Global Commodity Insights, its affiliates and all of their third-party licensors disclaim any and all warranties, express or implied, including, but not limited to, any warranties of merchantability or fitness for a particular purpose or use as to the Data, or the results obtained by its use or as to the performance thereof. Data in this publication includes independent and verifiable data collected from actual market participants. Any user of the Data should not rely on any information and/or assessment contained therein in making any investment, trading, risk management or other decision. S&P Global Commodity Insights, its affiliates and their third-party licensors do not guarantee the adequacy, accuracy, timeliness and/or completeness of the Data or any component thereof or any communications (whether written, oral, electronic or in other format), and shall not be subject to any damages or liability, including but not limited to any indirect, special, incidental, punitive or consequential damages (including but not limited to, loss of profits, trading losses and loss of goodwill).

ICE index data and NYMEX futures data used herein are provided under S&P Global Commodity Insights' commercial licensing agreements with ICE and with NYMEX. You acknowledge that the ICE index data and NYMEX futures data herein are confidential and are proprietary trade secrets and data of ICE and NYMEX or its licensors/suppliers, and you shall use best efforts to prevent the unauthorized publication, disclosure or copying of the ICE index data and/or NYMEX futures data.

Permission is granted for those registered with the Copyright Clearance Center (CCC) to copy material herein for internal reference or personal use only, provided that appropriate payment is made to the CCC, 222 Rosewood Drive, Danvers, MA 01923, phone +1-978-750-8400. Reproduction in any other form, or for any other purpose, is forbidden without the express prior permission of S&P Global Inc. For article reprints contact: The YGS Group, phone +1-717-505-9701 x105 (800-501-9571 from the U.S.). For all other queries or requests pursuant to this notice, please contact S&P Global Inc. via email at support@platts.com.

S&P Global Commodity Insights